



FLOORPLAN OPTIONS

We personalise our floorplans. Talk to us about our huge range of ready-to-go design options.

Facades available:

Overall home length	10.79m 20.99m
Overall home width	
Blanche, Mckenzie	
Barrine, Mackay	

Total	244.6m ²	26.3sq
Porch	7.3m ²	0.8sq
Garage	36.6m ²	3.9sq
Residence	200.7m ²	21.6sq

Listed details based on Barrine facade floorplan (illustrated)





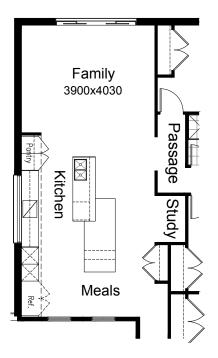
<u></u>2.5





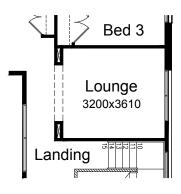
OPTION K1

Provide Kitchen and floor plan option by switching Family and Meals areas. Upgrade Kitchen includes 1100x2600mm built-in Meals bench with wine rack beneath, island bench with dishwasher provision, double wall oven, steam oven & microwave provisions, Refrigerator space, cooktop and retractable rangehood



OPTION IP2

Provide floor plan option replacing Bed 2 with Lounge by removing site built plaster lined robe and 1no. 820mm hinged door. Provide matching 600mm wide void to create 2000mm wide opening with bulkhead over.



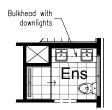
OPTION IP3

Provide Study upgrade option with 60mm built-in laminated bench top, 1no. 600mm overhead cupboard and 2No. 950mm wide open shelves.



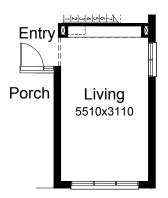
OPTION ENS1

Provide Ensuite upgrade option including 150mm(h)x300mm(w) bulkhead with downlights, 900x1200mm tiled shower base with strip waste, full width built-in vanity with 20mm stone bench top and double basins, feature tile between 2No. mirrors above basins, 90mm dwarf wall shelf above vanity also.



OPTION IP4

Provide Living upgrade option including voids and bulkhead to create entertainment centre. Provide 2No. 60mm thick 600mm wide shelves, 17mm laminated bench top with 2No. 700mm wide drawers and 3No. 600mm base cupboards beneath.



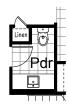
OPTION IP1

Provide Walk-in Robe upgrade option including 1no. 720mm flush panel hinged door, 1no. hanging rail/shelf in lieu of standard robes and decrease Ensuite width by 120mm to suit.



OPTION IP5

Provide Powder upgrade option by relocating the WC pan and providing built-in vanity with wall hung mixer and tap, 40mm stone bench top and 1No. 350mm drawer unit, 1No. 700mm base cupboard and 1no. 350mm base cupboard with feature doors. Relocate Linen cupboard and provide 1no. 420m flush panel hinged door and decrease width of Linen by 400mm.





OPTION LD1

Provide Laundry upgrade option with 20mm stone bench top and built-in stainless steel trough, 1no. 800mm base cupboard, 1no. 350mm base cupboard, overhead open shelves with hanging rails.



OPTION IP6

Provide Built-in fire place with stone apron and 150mm vertical cladding to Family.

NOTE: Only available with Option K1



OPTION EP1

Provide 3050x4770mm Alfresco option to rear of dwelling including structural concrete slab, 2No. 590x350mm brickwork piers with roof above.

Increases area by 14.55m2

